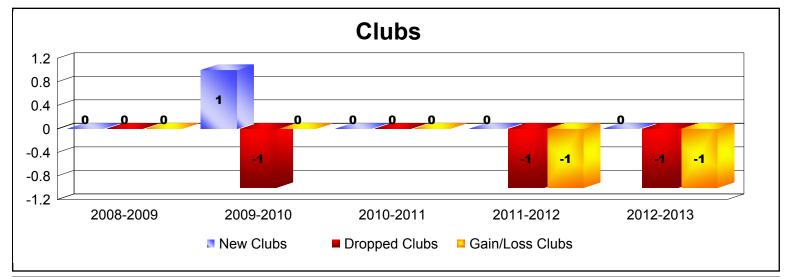
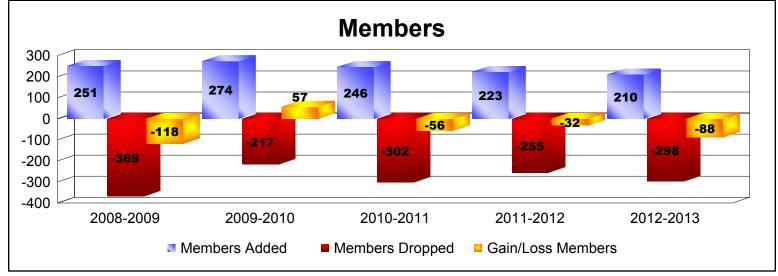
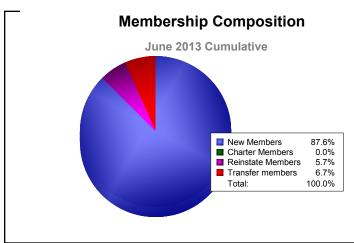
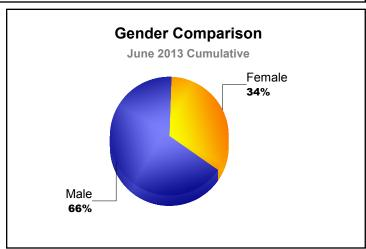
District 5M 9 As of June 2013 Cumulative

Year	New Clubs	Dropped Clubs	Gain/ Loss Clubs	New Members	Charter Members	Reinstate Members	Transfer Members	Total Member Added	Total Members Dropped	Gain/ Loss Members
2008-2009	0	0	0	227	0	16	8	251	-369	-118
2009-2010	1	-1	0	222	21	24	7	274	-217	57
2010-2011	0	0	0	208	0	12	26	246	-302	-56
2011-2012	0	-1	-1	204	0	6	13	223	-255	-32
2012-2013	0	-1	-1	184	0	12	14	210	-298	-88
Average	0	-1	0	209	4	14	14	241	-288	-47









MBR0065 Page 1 of 1 9/12/2013 11:21:16AM